

2014 Student Experience Survey

January 2015

CUNY Offices of Institutional and Policy Research As Modified by LaGCC IR&A



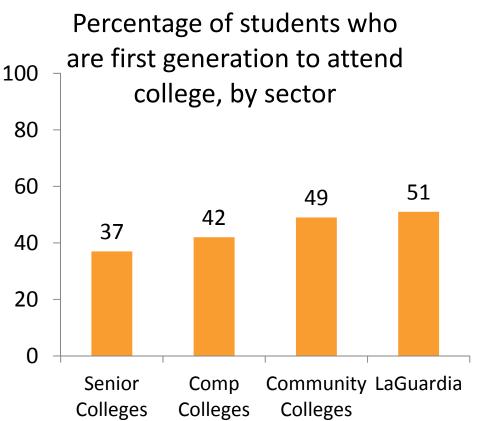


- Satisfaction with
 - Overall academic quality of college
 - Social life on campus
 - Facilities
 - Availability of courses
 - Academic and student services
- Student characteristics and activities
 - Socio-economic characteristics
 - Household composition
 - Time spent studying, participating in activities, working, volunteering, and caring for others
- Attitudes toward and use of technology

LaGuardia

The SES provides important information about students' socio-economic status and living situations

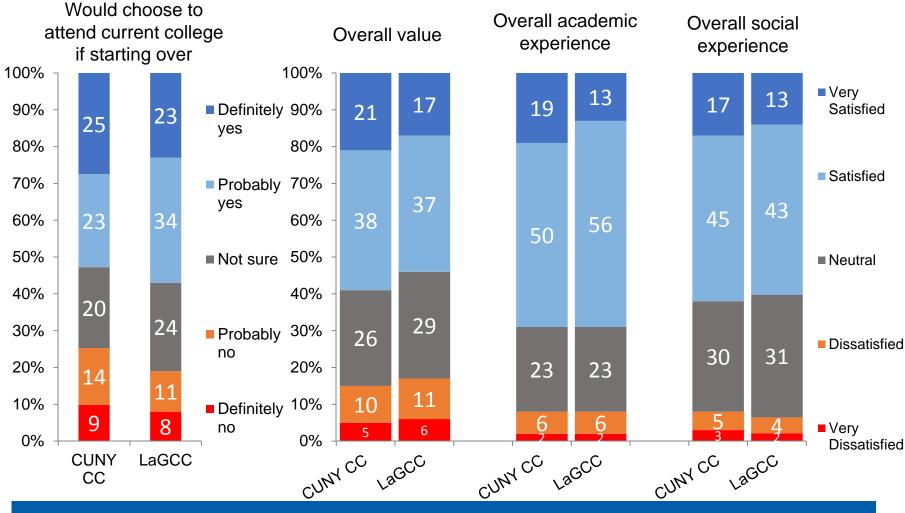
- 51% of LaGCC students are the first generation in their family to attend college
- 66% live with their parents, 60 only 10% live with children
- 51% of students report having household incomes
 less than \$20,000 (48% at CUNY CCs)





LaGCC Students More Likely to Choose LaGCC Again, Compared to All CUNY CC Students

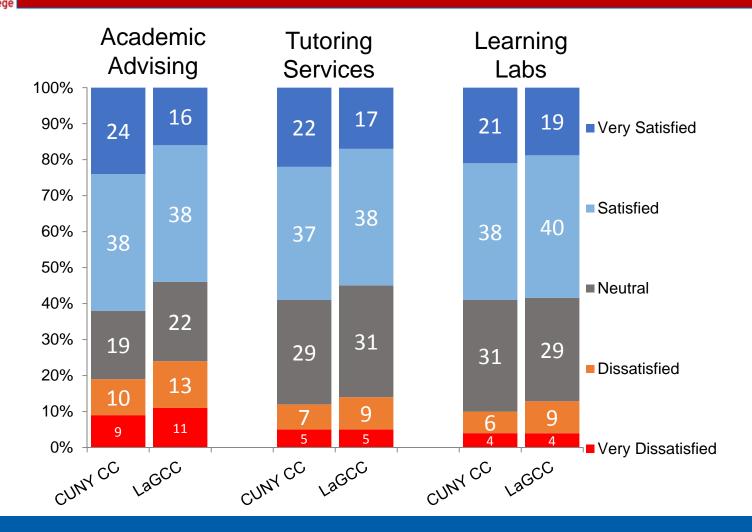
Community College



LaGCC Lags the CUNY Community College Average in Satisfaction with Academic Advising and Tutoring Services

Community College

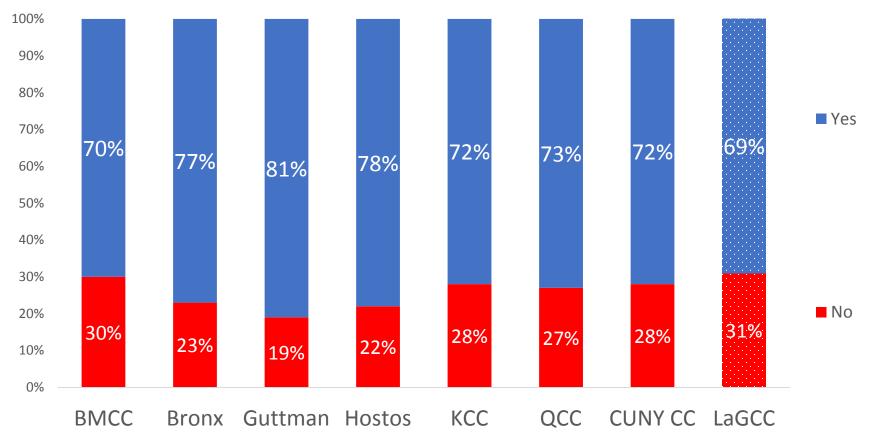
.aGuardia



Fewer LaGCC Students Said They Could Register for All Their Courses than Any Other CUNY CC

Community College

I was able to Register for Every Course I wanted to take

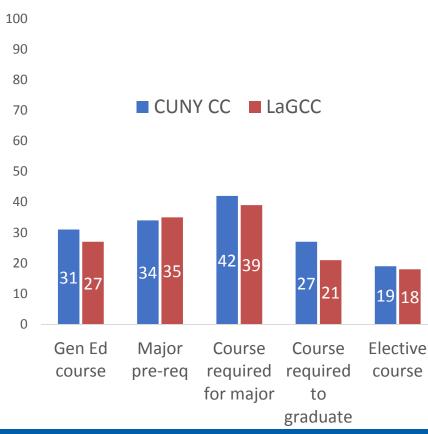




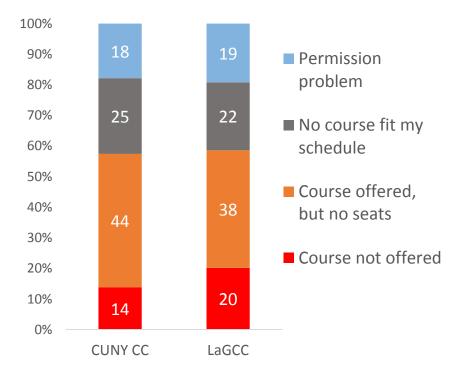
LaGCC Course Availability Better Than CC Average, Except "Not Offered" Category

Community College

Availability of courses: CUNY CC vs. LaGCC



Could not register for...

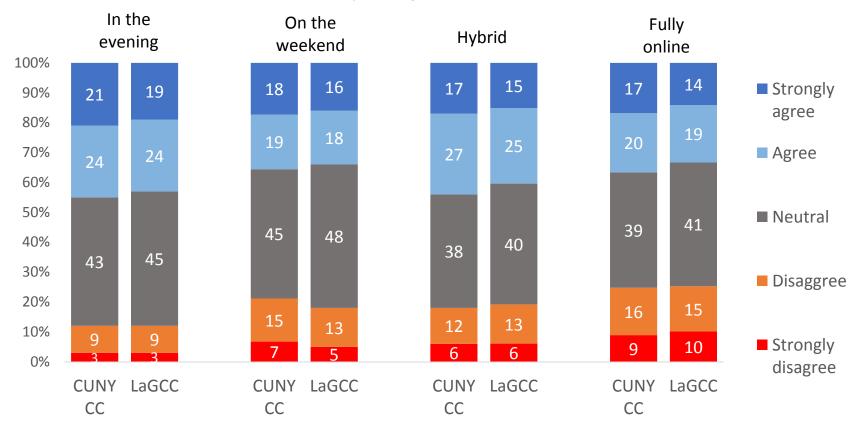




43% of LaGCC students would like more courses in the evening--33% would like more courses online

Community College

I would like my college to offer more courses...





Potential exists:

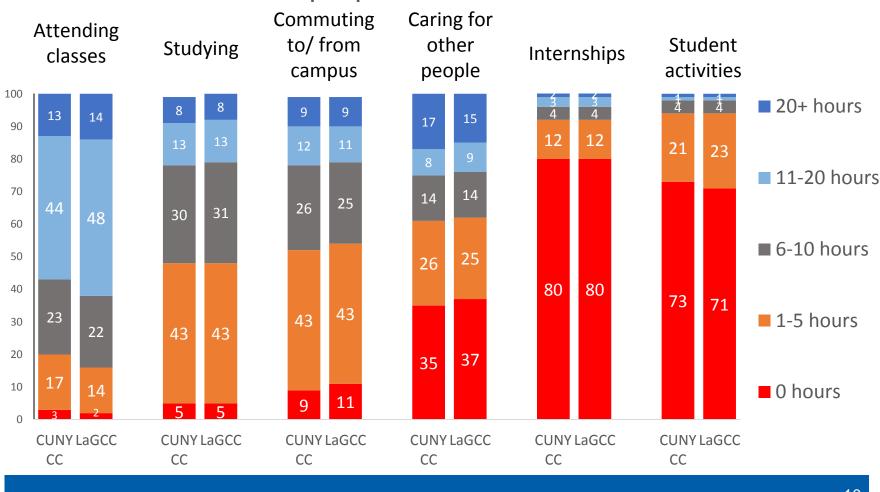
- Have Broadband at home: 53% (CCs: 53%)
- Use Blackboard at least once/twice a week: 41% (CCs: 42%)

But does the college encourage?

- College encourages me to take online courses: 18% agree/strongly agree (CCs: 20%)
- Frequency of online collaborations with classmates: never or once/twice a year: 64% (CCs: 67%)

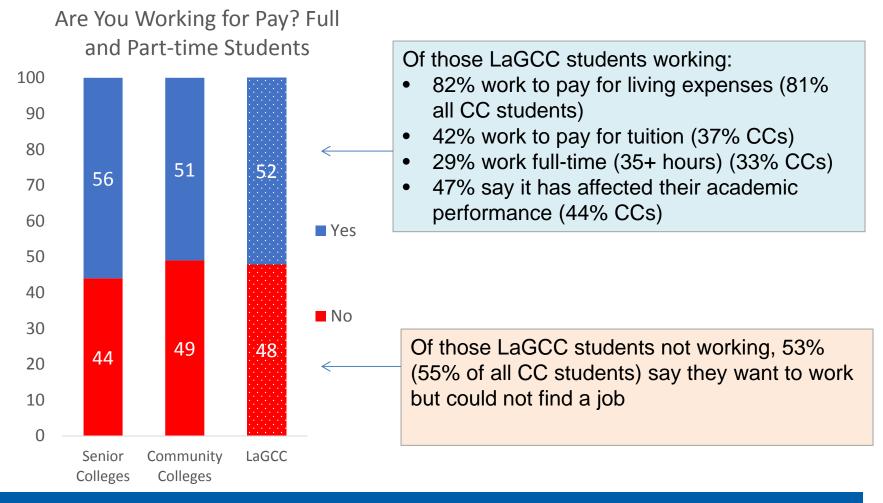


Concern about the student experience: Students spend more time commuting, caring for others than participating in internships or student activities



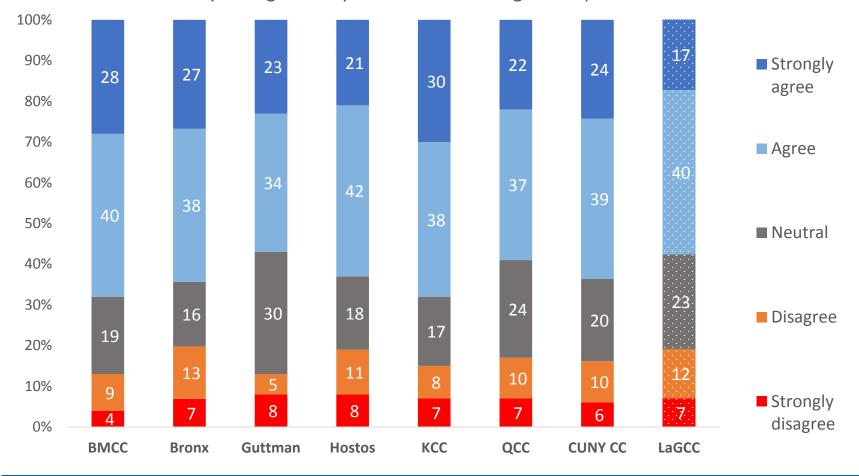
Time Spent per Week: Full-time Students

Half of students work for pay, but more would like to



57% of LaGCC students say the college clearly communicates degree requirements

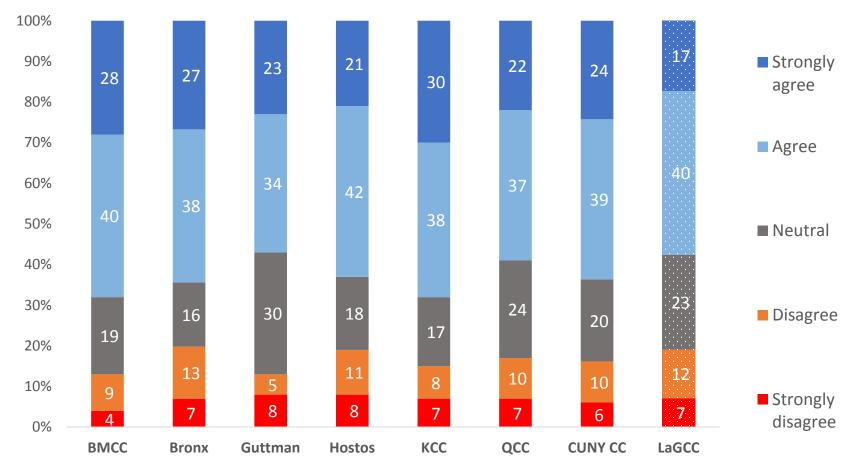
My College Clearly Communicates Degree Requirements:





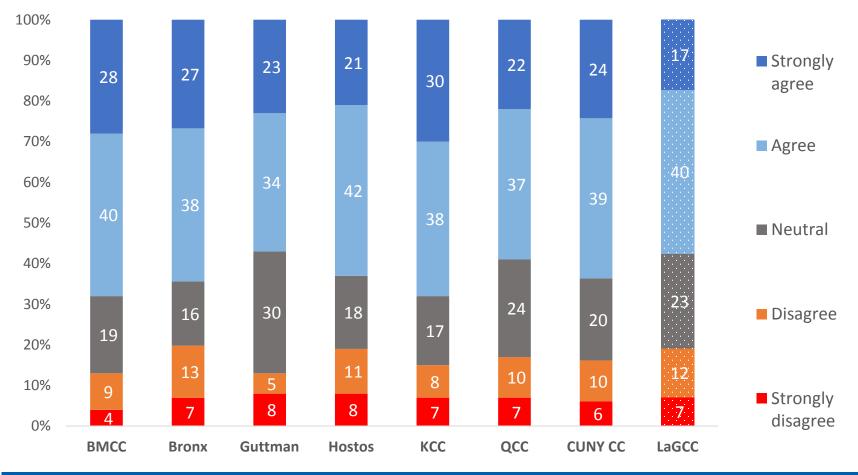
LaGCC, QCC & Guttman Have Lowest Satisfaction with Study Space

My Campus Provides Sufficient Space for Me to Study:





My Campus Provides Sufficient Space for Me to Relax:



CUNY changed SES administration in 2014 to invite more responses

Community College

_aGuardia

- In April 2014 CUNY invited all degree-seeking undergraduates to take an online survey
 - We received 22,377 responses (9.7% of the population)
 - Earlier surveys were sent by mail to a sample of 1,000 students at each college
- CUNY weight responses to make results more representative of the overall undergraduate population
- Weights for each respondent are derived from a logistic regression predicting the probability that an individual would respond based on
 - Demographics: race, gender, age, language
 - Academic characteristics: admission type, class standing, degree level, full-time status, and cumulative GPA
 - Before weighting, respondents were more likely to be female, 25 years or older, and to have higher GPAs than undergraduates overall

| College | Reponses | Response Rate |
|---------------|----------|------------------|
| Baruch | 1,004 | 7.0 |
| Brooklyn | 792 | 6.0 |
| City | 1,045 | 8.7 |
| Hunter | 1,452 | 9.0 |
| John Jay | 1,207 | 9.7 |
| Lehman | 1,168 | 11.9 |
| Queens | 1,510 | 10.0 |
| SPS | 111 | 8.3 |
| York | 643 | 8.3 |
| Medgar Evers | 347 | 5.6 |
| NYCCT | 3,124 | 20.0 |
| Staten Island | 1,421 | 11.2 |
| BMCC | 3,179 | 13.8 |
| Bronx | 1,081 | 10.1 |
| Guttman | 87 | 20.0 |
| Hostos | 651 | 9.4 |
| Kingsborough | 896 | 4.9 |
| LaGuardia | 1,189 | 6.3 |



Additional Questions?

- Copy of detailed results...
- Copy of questionnaire...
- Nate Dickmeyer

(ndickmeyer@lagcc.cunuy.edu, X-6119)